

Main Office 193 Rocky Point Landing Road Rocky Point, NY 11778

Phone: (631) 821-5948 Fax: (631) 821-8743

DESIGNERS, SUPPLIERS & INSTALLERS OF COMPLETE PHOTOGRAPHIC LABORATORIES

SIMMONS COLLEGE

DESIGN PRESENTATION DOCUMENTS FOR PHOTOGRAPHIC STUDIO

PREPARED FOR:

FHCM-S ARCHITECTS 46 Waltham Street Boston, MA 02118 PHONE: 617/695-9300

FAX: 617/695-9301



PHOTOGRAPHIC DARKROOMS

Designers Suppliers Installers 193 Rocky Point Landing Rd. Rocky Point, NY 11778

Phone:631/821-5948 Fax:516/908-7767

PROPOSAL EQUIPMENT SCHEDULE SIMMONS COLLEGE - PHOTO SUITE

Project Number: DI0476
Start Date: 6/30/05
Drawing Number: SU-01
Rev. Number: 1

Rev. Date: 07/29/05

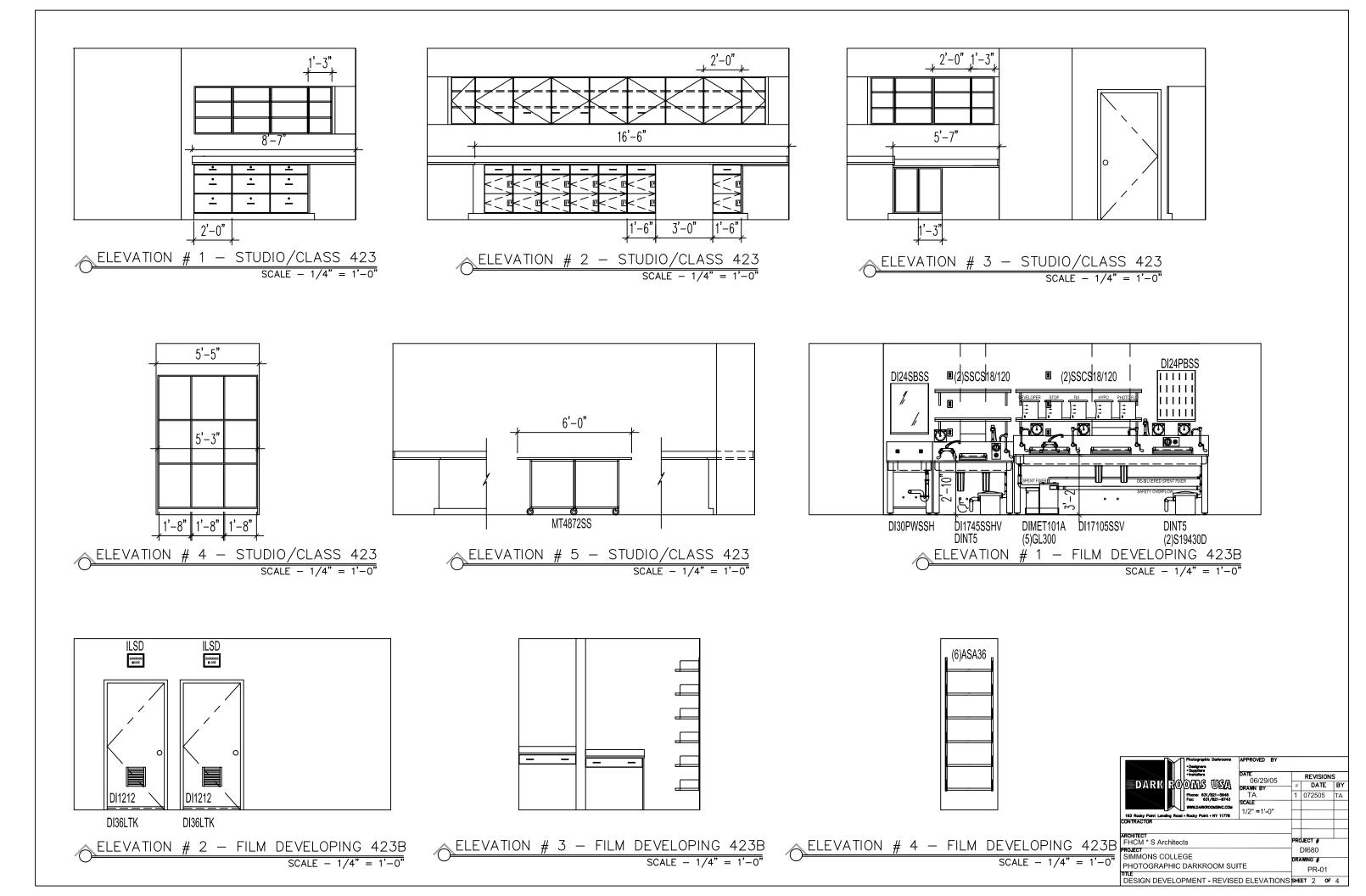
| Elev. & | Qty | Model No. | Description |
|-----------------------------------|-----|-----------|--|
| Room # | | | |
| 001 423 - Studio/ Classroom | | | |
| | 3 | WO243013 | 24" OPEN WALLCABINET, TWO ADJUSTIBLE SHELVES |
| | 1 | W0153013 | 15" OPEN WALLCABINET, TWO ADJUSTIBLE SHELVES |
| | 103 | SCT30 | 30" DEEP COUNTERTOP, 4" BACKSPLASH |
| | 3 | FD243624 | 24" DRAWER CABINET, 3 DRAWER |
| | 9 | LKS1 | LOCK SET, KEYED PER END USER REQUEST |
| 002 423 - Studio/ Classroom | | | |
| | 1 | W0153013 | 15" OPEN WALLCABINET, TWO ADJUSTIBLE SHELVES |
| | 7 | W243013 | 24" WALLCABINET, SINGLE DOOR, TWO ADJUSTIBLE SHELVES |
| | 1 | W0153013 | 15" OPEN WALLCABINET, TWO ADJUSTIBLE SHELVES |
| | 198 | STD30 | 30" COUNTERTOP, W/ 4" BACKSPLASH |
| | 7 | BL183624 | 18" DRAWER CABINET w/ TWO LOCKER CUBICLES |
| | 16 | LKS1 | LOCK SET, KEYED PER END USER REQUEST |
| 003 423 - Studio/ Classroom | | | |
| | 1 | W0153013 | 15" OPEN WALLCABINET, TWO ADJUSTIBLE SHELVES |
| | 2 | W243013 | 24" WALLCABINET, SINGLE DOOR, TWO ADJUSTIBLE SHELVES |
| | 1 | W0153013 | 15" OPEN WALLCABINET, TWO ADJUSTIBLE SHELVES |
| | 67 | STD30 | 30" COUNTERTOP, W/ 4" BACHSPLASH, ADA ACCESS HEIGHT |
| | 2 | BO153424 | 15" OPEN BASECABINET, ADA ACCESS HEIGHT |
| | | | |

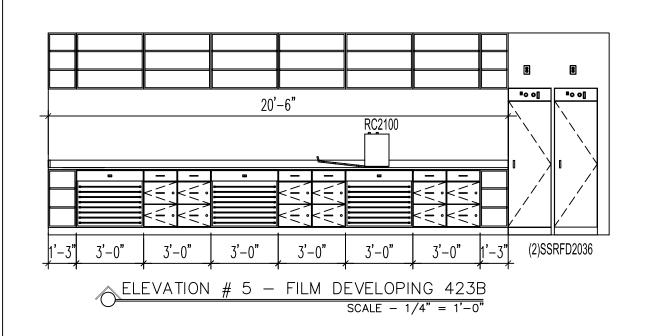
| Elev. & | Qty | Model No. | Description |
|-----------------------------------|-----|------------|--|
| Room # | | | |
| 004 423 - Studio/ Classroom | | | |
| | 1 | SC638424 | CUBICLE CABINET, 9 @ 20" WIDE , 84" TALL WITH FIXED-IN- PLACE DIVIDERS |
| 005 423 - Studio/ Classroom | | | |
| | 1 | MT4872SS | 48"W x 72"L TABLE, PHENOLIC RESIN TOP, STAINLESS STEEL BASE, BOTTOM PHENOLIC RESIN SHELF AND HEAVY DUTY WHEELS W/ LOCKS |
| 001 423B – Film Developing | | | |
| | 1 | DI24SBSS | 24" STAINLESS STEEL SQUEEGEE BOARD |
| | 1 | DI24PBSS | 24" STAINLESS STEEL PEG BOARD |
| | 1 | DI30PWSSH | STAINLESS STEEL ROUND PRINT WASHER W/ HEAVY DUTY STAINLESS STEEL ADA ACCESSIBLE STAND. |
| | 2 | SSCS18DTM | 51" STAINLESS STEEL CHEMICAL SHELF W/ VENT CUTOUT |
| | 1 | DI1745SSHV | 48" STAINLESS STEEL (Type 316) FILM PROCESSING ASSEMBLY, INTEGRAL DUMP TROUGH AND HEAVY DUTY STAINLESS STEEL ADA ACCESSIBLE STAND. |
| | 2 | SSCS18DTM | 120" STAINLESS STEEL CHEMICAL SHELF W/ VENT CUTOUT |
| | 5 | GL300 | PROCESS COUNT DOWN TIMER |
| | 1 | DI17105SSV | 120" STAINLESS STEEL (Type 316) FILM PROCESSING ASSEMBLY, INTEGRAL DUMP TROUGH AND HEAVY DUTY STAINLESS STEEL STAND w/ COMPLETE LOWER SHELF. |
| | 2 | S19-430D | SAFETY EYE/FACE WASH ASSEMBLY. HAND-HELD, STAINLESS STEEL HOSE. |
| | 1 | DIMET101A | UNDER SINK, SILVER RECOVERY SYSTEM FOR SPENT FIXERS. |
| | 2 | DINT5 | UNDER SINK, ACID NEUTRALIZATION CARTRIDGE. |
| 002 423B – Film Developing | | | |
| | 2 | ILSD | "DARKROOM IN USE" SIGN |
| | 2 | DI1212 | 100% LIGHT BLOCK LOUVER |
| | 2 | DI36LTK | LIGHT BLOCK SEAL KIT FOR 36" SWING DOOR |
| 003 423B – Film Developing | | | |
| | 36 | STD25 | 25" COUNTERTOP, W/ 4" BACHSPLASH |
| | 2 | AD36 | APRON DRAWER ASSEMBLY |
| | 36 | STD25 | 25" COUNTERTOP, W/ 4" BACHSPLASH, ADA ACCESS HEIGHT |
| | 1 | LP3425 | LEG PANEL |
| | | | |

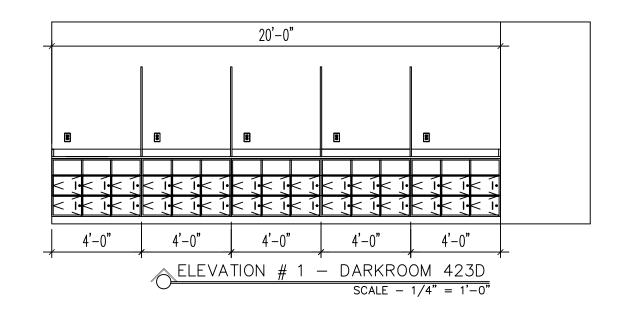
| Elev. & | Qty | Model No. | Description |
|---------------------------------------|-----|-----------|--|
| Room # | | | |
| 004 423B – Film Developing | | | |
| , , , , , , , , , , , , , , , , , , , | 6 | ASA3612 | 36" ADJUSTIBLE SHELVING UNIT, HEAVY DUTY STEEL BRACKETS AND STANDARDS |
| 005 423B – Film | | | |
| Developing | 1 | W0153013 | 15" OPEN WALLCABINET, TWO ADJUSTIBLE SHELVES |
| | - | | , and the second |
| | 6 | WO363013 | 36" OPEN WALLCABINET, TWO ADJUSTIBLE SHELVES |
| | 1 | W0153013 | 15" OPEN WALLCABINET, TWO ADJUSTIBLE SHELVES |
| | 246 | STD30 | 30" COUNTERTOP, W/ 4" BACKSPLASH |
| | 1 | BO153424 | 15" OPEN BASECABINET, TWO ADJUSTIBLE SHELVES |
| | 1 | BPDC365 | 36" BASE CABINET, VIEWLIGHT DRAWER, 8 PRINT DRYING FIBERGLASS SCREENS W/ ALUMINUM FRAMES |
| | 1 | PT1824 | 18" X 24" BUILTIN VIEW LIGHT |
| | 2 | B1836242D | 18" BASE CABINET, ONE DRAWER, TWO DOORS |
| | 6 | LKS1 | LOCK SET, KEYED PER END USER REQUEST |
| | 1 | BPDC365 | 36" BASE CABINET, VIEWLIGHT DRAWER, 8 PRINT DRYING FIBERGLASS SCREENS W/ ALUMINUM FRAMES |
| | 1 | PT1824 | 18" X 24" BUILTIN VIEW LIGHT |
| | 2 | B1836242D | 18" BASE CABINET, ONE DRAWER, TWO DOORS |
| | 6 | LKS1 | LOCK SET, KEYED PER END USER REQUEST |
| | 1 | BPDC365 | 36" BASE CABINET, VIEWLIGHT DRAWER, 8 PRINT DRYING FIBERGLASS SCREENS W/ ALUMINUM FRAMES |
| | 1 | PT1824 | 18" X 24" BUILTIN VIEW LIGHT |
| | 2 | B1836242D | 18" BASE CABINET, ONE DRAWER, TWO DOORS |
| | 6 | LKS1 | LOCK SET, KEYED PER END USER REQUEST |
| | 1 | BO153424 | 15" OPEN BASECABINET, TWO ADJUSTIBLE SHELVES |
| | 1 | RC2100 | COUNTERTOP DRYER |
| | 2 | SSRFD2036 | STAINLESS STEEL ROLL FILM DRYING CABINET |
| 001 423D – DARKROOM | | | |
| DANAKOOW | 4 | LP3048 | LIGHT BAFFLE W/ ALUMINUM CHANNEL MOUNTING KIT |
| | 240 | STD30 | 30" COUNTERTOP, W/ 4" BACKSPLASH |
| | 5 | B4836296D | 48" BASE CABINET, 36" HEIGHT W/ THREE COMPARTMENT SHELF AND SIX DOORS. |
| | 30 | LKS1 | LOCK SET, KEYED PER END USER REQUEST |
| | | | |
| | - | II. | |

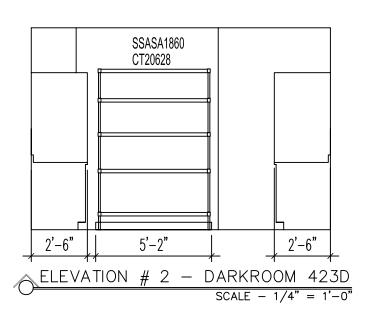
| Elev. & | Qty | Model No. | Description |
|---------------------------------------|-----|------------|--|
| Room # | | | • |
| 002 423D – DARKROOM | | | |
| | 1 | SSASA1860 | 18" X 60" STAINLESS STEEL SHELF ASSEMBLY W/ 5 SHELVES |
| | 1 | CT20628 | SAFETY CONTAINMENT, SPILL TRAY |
| 003 423D – DARKROOM | | | |
| | 2 | LP3048 | LIGHT BAFFLE W/ ALUMINUM CHANNEL MOUNTING KIT |
| | 144 | STD30 | 30" COUNTERTOP, W/ 4" BACKSPLASH |
| | 3 | B4836296D | 48" BASE CABINET, 36" HEIGHT W/ THREE COMPARTMENT SHELF AND SIX DOORS. |
| | 18 | LKS1 | LOCK SET, KEYED PER END USER REQUEST |
| 004 423D – DARKROOM | | | |
| | 2 | DI24SBSS | 24" STAINLESS STEEL SQUEEGEE BOARD |
| | 1 | DI36PWSS | STAINLESS STEEL ROUND PRINT WASHER W/ HEAVY DUTY STAINLESS STEEL STAND. |
| | 1 | DI3475SSDS | STAINLESS STEEL WALK AROUND SINK ASSEMBLY W/ INTEGRAL DUMP TROUGH AND HEAVY DUTY STAINLESS STEEL STAND w/ COMPLETE LOWER SHELF. |
| | 1 | DI3475SLV | FUME EXHAUST VENT SYSTEM W/OVERHEAD CHEMICAL SHELF. |
| | 1 | S19-430D | SAFETY EYE/FACE WASH ASSEMBLY. HAND-HELD, STAINLESS STEEL HOSE. |
| | 1 | DIMET101A | UNDER SINK, SILVER RECOVERY SYSTEM FOR SPENT FIXERS. |
| | 1 | DINT5 | UNDER SINK, ACID NEUTRALIZATION CARTRIDGE. |
| 005 423D – DARKROOM | | | |
| DARRICOM | 1 | MT3048SS | 30"W x 48"L TABLE, PHENOLIC RESIN TOP, STAINLESS STEEL BASE W/ ONE FULL DRAWER, BOTTOM PHENOLIC RESIN SHELF AND HEAVY DUTY WHEELS W/ LOCKS |
| 001 423C – ADVANCED DARKROOM | | | |
| | 3 | LP3048 | LIGHT BAFFLE W/ ALUMINUM CHANNEL MOUNTING KIT |
| | 192 | STD30 | 30" COUNTERTOP, W/ 4" BACKSPLASH |
| | 4 | B4836296D | 48" BASE CABINET, 36" HEIGHT W/ THREE COMPARTMENT SHELF AND SIX DOORS. |
| | 24 | LKS1 | LOCK SET, KEYED PER END USER REQUEST |
| | | | |
| | | | |

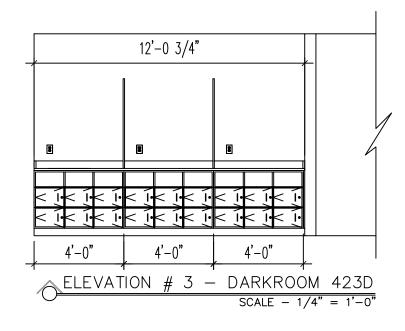
| Elev. & | Qty | Model No. | Description |
|---------------------------------------|-----|------------|--|
| Room # | | | |
| 002 423C – ADVANCED DARKROOM | | | |
| | 2 | SSCS18DTM | 120" STAINLESS STEEL CHEMICAL SHELF W/ VENT CUTOUT |
| | 2 | GL300 | PROCESS COUNT DOWN TIMER |
| | 1 | DI24105SSV | 120" STAINLESS STEEL (Type 316) PRINT PROCESSING ASSEMBLY, INTEGRAL DUMP TROUGH AND HEAVY DUTY STAINLESS STEEL STAND w/ COMPLETE LOWER SHELF. |
| | 1 | S19-430D | SAFETY EYE/FACE WASH ASSEMBLY. HAND-HELD, STAINLESS STEEL HOSE. |
| | 1 | DIMET101A | UNDER SINK, SILVER RECOVERY SYSTEM FOR SPENT FIXERS. |
| | 1 | DINT5 | UNDER SINK, ACID NEUTRALIZATION CARTRIDGE. |
| 001 423A – ALTERNATE PROCESS | | | |
| | 2 | SSCS18DTM | 120" STAINLESS STEEL CHEMICAL SHELF W/ VENT CUTOUT |
| | 2 | GL300 | PROCESS COUNT DOWN TIMER |
| | 1 | DI24105SSV | 120" STAINLESS STEEL (Type 316) PRINT PROCESSING ASSEMBLY, INTEGRAL DUMP TROUGH AND HEAVY DUTY STAINLESS STEEL STAND w/ COMPLETE LOWER SHELF. |
| | 1 | S19-430D | SAFETY EYE/FACE WASH ASSEMBLY. HAND-HELD, STAINLESS STEEL HOSE. |
| | 1 | DIMET101A | UNDER SINK, SILVER RECOVERY SYSTEM FOR SPENT FIXERS. |
| | 1 | DINT5 | UNDER SINK, ACID NEUTRALIZATION CARTRIDGE. |
| 002 423A – ALTERNATE PROCESS | | | |
| | 80 | STD25 | 25" COUNTERTOP, W/ 4" BACKSPLASH |
| | 2 | BO273624 | 27" OPEN BASECABINET, TWO ADJUSTIBLE SHELVES |
| | 1 | TS248424 | 24" TALL STORAGE CABINET |
| 003 423A – ALTERNATE PROCESS | | | |
| | 1 | MT3048SS | 30"W x 48"L TABLE, PHENOLIC RESIN TOP, STAINLESS STEEL BASE W/ ONE FULL DRAWER, BOTTOM PHENOLIC RESIN SHELF AND HEAVY DUTY WHEELS W/ LOCKS |
| | 1 | ILSD | "DARKROOM IN USE" SIGN |
| | 1 | DI1212 | 100% LIGHT BLOCK LOUVER |
| | 1 | DI36LTK | LIGHT BLOCK SEAL KIT FOR 36" SWING DOOR |
| | 1 | DI18LTK | LIGHT BLOCK SEAL KIT FOR 18" SWING DOOR |

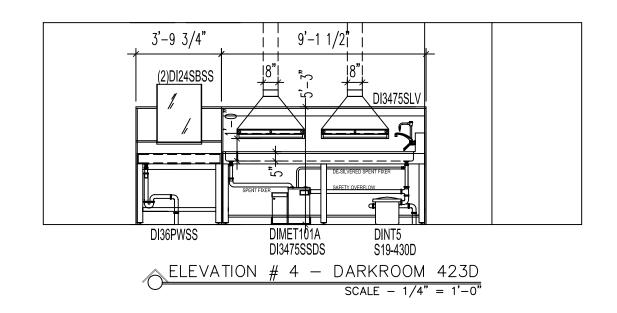


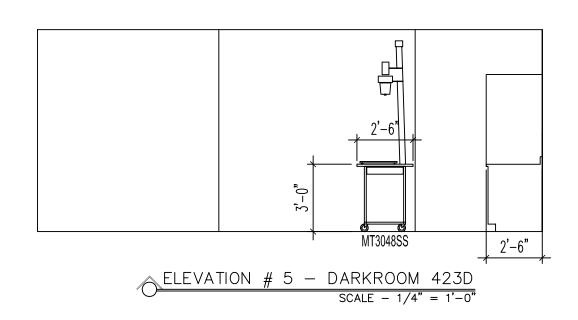




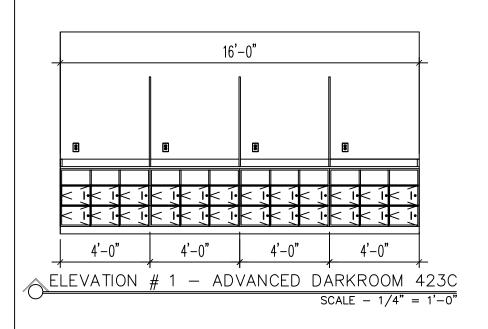


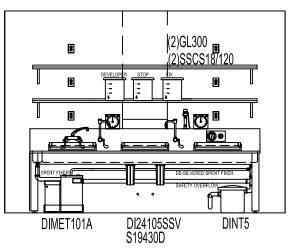




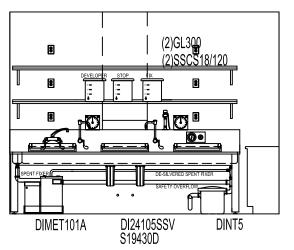


| Photographic Darkrooms • Designers • Suppliers • Installers | DATE | | REVISION | ıs |
|---|----------------------|-----|----------|----|
| DARK ROOMS USA | 06/29/05 DRAWN BY | # | DATE | BY |
| Phone: 631/821-5948 Fax: 631/821-6743 | TA | 1 | 072505 | TA |
| WWW.DARKROOMSINC.COM | 1/2" =1'-0" | | | |
| 193 Rocky Point Landing Road • Rocky Point • NY 11778 | 1/2 = 1-0 | | | |
| 193 Rocky Point Landing Road • Rocky Point • NY 11778 CONTRACTOR | 1/2 =1-0 | | | |
| | 1/2 =1-0 | PRO | DJECT # | |
| CONTRACTOR ARCHITECT FHCM * S Architects PROJECT | 1/2 =1-0 | | DI680 | |
| CONTRACTOR ARCHITECT FHCM * S Architects PROJECT SIMMONS COLLEGE | | | - | |
| CONTRACTOR ARCHITECT FHCM * S Architects PROJECT | | | DI680 | |



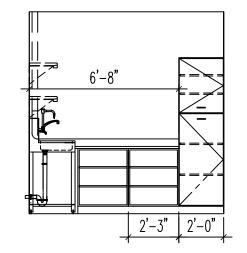


ELEVATION # 2 - ADVANCED DARKROOM 423C SCALE - 1/4" = 1'-0"



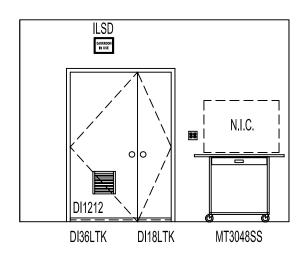
ELEVATION # 1 - ALTERNATE PROCESS 423A

SCALE - 1/4" = 1'-0"



ELEVATION # 2 - ALTERNATE PROCESS 423A

SCALE - 1/4" = 1'-0"



ELEVATION # 3 - ALTERNATE PROCESS 423A

SCALE - 1/4" = 1'-0"

